Hong Kong Exchanges and Clearing Limited and The Stock Exchange of Hong Kong Limited (the "H K") take no responsibility for the contents of this announcement, make no representation as to its accuracy or completeness and expressly disclaim any liability whatsoever for any loss howsoever arising from or in reliance upon the whole or any part of the contents of this announcement.



(a joint stock company incorporated in the People's Republic of China with limited liability)

This announcement is published by China International Marine Containers (Group) Co., Ltd. (the "_____") in the Mainland of China pursuant to the Rules Governing Listing of Stocks on The Shenzhen Stock Exchange and in Hong Kong pursuant to Rule 13.09 and Rule 13.10B of the Rules Governing the Listing of Securities on The Stock Exchange of Hong Kong Limited (the "____") and the inside information provisions (as defined under the Listing Rules) set out in Part XIVA of the Securities and Futures Ordinance (Chapter 571 of the Laws of Hong Kong).

, R_A

- 1.1 The board of directors of the Company, the supervisory committee and the directors, supervisors and senior management of the Company warrant that the information contained in this first quarterly report of 2019 (the "Roll") is true, accurate and complete and there are no misrepresentation, misleading statements or material omissions, and individually and collectively accept responsibility.
- 1.2 The Report was approved at the 6th meeting of the eighth session of the board of directors of the Company (the ") in 2019. The Company currently has eight directors, all of them attended the meeting, and one of the directors, Mr. Wang Yuhang authorized another director Mr. Liu Chong to exercise voting rights on his behalf.
- 1.3 The financial statements of the Company and its subsidiaries (the " ") were prepared in accordance with China Accounting Standards for Business Enterprises (" L "). The financial statements in the Report are unaudited.
- 1.4 Mr. Wang Hong, Chairman of the Board, and Mr. Mai Boliang, CEO and President, and Mr. Zeng Han, the person in charge of accounting affairs, the head of accounting department and the general manager of the financial department of the Company, warrant the truthfulness, accuracy and completeness of the financial statements in the Report.
- 1.5 In the Report, RMB ordinary shares (A Shares) refer to the domestic ordinary shares with a nominal value of RMB1.00 each in the share capital of the Company, which are listed on the Shenzhen Stock Exchange and traded in RMB, and overseas-listed foreign shares (H Shares) refer to the overseas-listed foreign shares with a nominal value of RMB1.00 each in the share capital of the Company, which are listed on the Hong Kong Stock Exchange and traded in Hong Kong dollars.

- 1.6 The "R or the " in the Report means the three months started from 1 January 2019 and ended on 31 March 2019.
- 1.7 The Report is published in English and Chinese. In the event of any inconsistency between the two versions, the Chinese version shall prevail.

Unit: RMB thousand

11

	A
	R
Profit or loss from disposal of non-current assets	146
Government grants recognised in profit or loss for the current period	57,905
Gains or losses from changes in fair value arising from holding financial assets held for trading, and investment income arising from disposal of other debt investments, and other non-current financial assets, and gains or losses from changes in fair values of investment properties subsequently measured at fair value, except for the effective hedging activities relating	
to the Group's ordinary activities	11,340
Net gains from disposal of long-term equity investments	14,477
Other non-operating income and expenses other than the above items	38,688
Effect of income tax	(31,160)
Effect of minority interests (after tax)	(17,175)
	\4 9

Reasons and explanations on the Company defining non-recurring profit/loss items as defined under the Explanatory Announcement No.1 on Information Disclosure by Companies Offering Securities to the Public – Non-Recurring Profit or Loss (the ") and the non-recurring profit/loss items which are listed as non-recurring profit/loss items under the requirements of the Explanatory Announcement No.1 as recurring profit/loss items.

\square Applicable $\sqrt{\text{Not applicable}}$

There are no non-recurring profit/loss items as defined or listed under the Explanatory Announcement No.1 being defined as recurring profit/loss items by the Company during the Reporting Period.

				u , ,	
	,u		u ,		
X - 1 - 1			!	_ 1	u u
Dacheng Fund – Agricultural Bank – Dacheng CSI Financial Assets Management Program	Domestic non-state-owned legal person	0.31%	9,150,300	-	
Agricultural Bank of China Limited - CSI 500 Index Exchange-Traded Fund	Domestic non-state-owned legal person	0.30%	9,104,403	_	
Yinhua Fund – Agricultural Bank – Yinhua CSI Financial Assets Management Program	Domestic non-state-owned legal person	0.30%	9,094,100	-	
		ů.,.			
		_ 1	0		<u>"u</u> ", "
HKSCC Nominees Lim	ited (Note 1)	1,716,406,454	Overseas shares	s-listed foreign	1,716,406,454
		20,382,499	RMB or	dinary shares	20,382,499
COSCO Container Indu (Note 2)	stries Limited	432,171,843	RMB or	dinary shares	432,171,843
China Securities Financ Limited	e Corporation	70,799,672	RMB or	dinary shares	70,799,672
Central Huijin Asset Ma	anagement Ltd.	37,993,800	RMB or	dinary shares	37,993,800
China Merchants Bank Bosera CSI Central E Structural Adjustmen Exchange-Traded Fun	Enterprise t Index	9,786,205	RMB or	dinary shares	9,786,205
Zhong Ou Fund – Agric – Zhong Ou CSI Fina Management Program	cultural Bank ancial Assets	9,252,400	RMB or	dinary shares	9,252,400
ICBC Credit Suisse Fur Bank – ICBC Credit Financial Assets Man Program	nd – Agricultural Suisse CSI	9,211,800	RMB or	dinary shares	9,211,800

	u .
1	ju

			<u>", , , , , , , , , , , , , , , , , , , </u>
Dacheng Fund – Agricultural Bank – Dacheng CSI Financial Assets Management Program	9,150,300	RMB ordinary shares	9,150,300
Agricultural Bank of China Limited – CSI 500 Index Exchange-Traded Fund	9,104,403	RMB ordinary shares	9,104,403
Yinhua Fund – Agricultural Bank – Yinhua CSI Financial Assets Management Program	9,094,100	RMB ordinary shares	9,094,100
Explanation on the relationship or concerted action of the above mentioned shareholders	Unknown		
Description of top ten ordinary shareholders participating in financing securities business (if any)	None		

Note 1: Among the holders of H shares of the Company, HKSCC Nominees Limited held the shares on behalf of the non-registered shareholders. As at 31 March 2019, HKSCC Nominees Limited held a total of 1,736,788,953 shares of the Company on behalf of these shareholders, including 20,382,499 A shares and 1,716,406,454 H shares. The H shares include (but not limited to) 733,691,017 H shares held by China Merchants Group Limited through its subsidiaries (including China Merchants (CIMC) Investment Limited), and 245,842,181 H shares held by China COSCO Shipping Corporation Limited through its subsidiaries (including 25,322,106 H shares held by Long Honour Investments Limited and 220,520,075 H shares held by COSCO Container Industries Limited).

Note 2: As at 31 March 2019, COSCO Container Industries Limited held 220,520,075 H shares of the Company which were registered under HKSCC Nominees Limited (see Note 1) and 432,171,843 A shares of the Company.

During the Reporting Period, whether any top ten ordinary shareholders or top ten ordinary shareholders without selling restrictions have conducted any agreed repurchase transactions

☐ Yes √ No

None of the top ten ordinary shareholders and the top ten ordinary shareholders without selling restrictions conducted any agreed repurchase transactions during the Reporting Period.

 \square Applicable $\sqrt{\text{Not applicable}}$

u R

In the first quarter of 2019, the growth has slowed down globally and the downward pressure on China's economy still exists. According to the prediction of the authoritative organizations to the world's major economies, the growth of the US economy will slow down in 2019, however, the economic fundamentals will still be solid. The Eurozone economy will also continue to be depressed. In 2019, the economic growth of emerging market countries will decline slightly. The economic growth of China will continue to slow down in 2019, and the tariff issues with the US will also affect its economic growth. The government has adopted a series of monetary and financial measures to support the economy, and is still committed to maintaining a 6% economic growth bottom line. With the gradual reflection of the supply-side reform results and the continuous progress of Sino-US trade negotiations, China's economy achieved a smooth start in the first quarter of the year.

During the Reporting Period, the Group's revenue amounted to RMB19.100 billion (same period of last year: RMB19.254 billion), representing a year-on-year decrease of 0.80%. Net profit attributable to shareholders and other equity holders of the parent company was RMB406 million (same period of last year: RMB446 million), representing a year-on-year decrease of 9.10%. Basic earnings per share amounted to RMB0.1191 per share (same period of last year: RMB0.1409 per share), representing a year-on-year decrease of 15.47%. For the details of the operation of the Group's business, please refer to the follows:

In the first quarter of 2019, according to the prediction of CLARKSON, an authoritative shipping research institution, the growth rate of the global container trade is expected to be 4.0% in 2019, down from 4.3% in 2018. In addition, the container production and sales volume in the first quarter of 2018 was at a high level, therefore, in the first quarter of 2019, there was a year-on-year decrease in both sales volume and revenue of the Group's container manufacturing business: the accumulated sales volume of dry containers reached 229,900 TEUs (same period of last year: 351,900 TEUs), representing a year-on-year decrease of approximately 34.67%; the accumulated sales volume of reefer containers reached 32,600 TEUs (same period of last year: 41,400 TEUs), representing a year-on-year decrease of approximately 21.26%; the container manufacturing business recorded a revenue of RMB5.220 billion (same period of last year: RMB7.261 billion), representing a year-on-year decrease of 28.10%.

In the first quarter of 2019, as for the domestic market, the demand for construction vehicles increased due to the stable growth of infrastructure fixed assets investment and the upgrading needs of construction vehicles; as for the overseas markets, the US economy showed a strong growth, the demand for dry cargo trucks and refrigerated trucks has grown significantly; the overall economy of Europe has shown satisfactory performance and the swap body products has commenced mass delivery; increased uncertainty in emerging markets resulted in increased political and financial risks in certain regions. During the Reporting Period, the road transportation vehicle business of the Group overcame the adverse effects of the appreciation of RMB against the US dollar due to the growth of the construction vehicle market in the PRC and the logistics vehicle market in North America, both of its revenue and net profit grew remarkably during the Reporting Period as compared with the same period of last year.

In the first quarter of 2019, benefiting from the demand for sustainable development around the world and the impact of the Chinese government's continuous promotion of LNG (liquefied natural gas) application, the market demand for the energy, chemical environment and liquid food segment of the Group remained strong. During the Reporting Period, the energy, chemical environment and liquid food business of the Group recorded a sales revenue of RMB3.147 billion (same period of last year: RMB2.877 billion), representing a year-on-year increase of 9.38%.

In the first quarter of 2019, the Group's offshore engineering business recorded a revenue of RMB692 million (same period of last year: RMB303 million), representing a year-on-year increase of 128.60%. In respect of construction projects: the sectional construction of Petrobras' FPSO (floating production storage and offloading unit) project has completed the launching and has begun the outfitting work; in March 2019, the ultra-deep water drilling platform "Blue Whale No. 1" developed and built by CIMC Raffles Offshore (Singapore) Limited. (a subsidiary of the Group, " _____" ") stepped forward to South China Sea to execute the oilfield lease. In respect of new orders: in February 2019, CIMC Raffles entered into a strategic cooperation agreement and a construction contract for 1 + 1 Antarctic krill ship with Aker Group, the largest industrial investment company in Norway; in February 2019, CIMC Raffles entered into a contract for Y-TYPE semi-submersible ship with a Dutch ship-owner; in March 2019, CIMC Raffles entered into an engineering procurement construction contract for jack-up accommodation platform with British Petroleum p.l.c. (BP); in March 2019, CIMC Raffles and Odfjell Drilling (a Norwegian company) jointly obtained a GM4-D#2 drilling service contract. The total contract amount of the above new orders is US\$288 million.

In the first quarter of 2019, the Group's airport facilities equipment business recorded a revenue of RMB778 million (same period of last year: RMB569 million), representing a year-on-year increase of 36.82%. In particular: (1) Airport facilities equipment business: the international market share continues to increase, while the domestic market has been steadily deepened. The research and development of the smart boarding bridges was carried out in an orderly manner, and the on-bridge air conditioners and other ancillary products for boarding bridges steadily improved in terms of the sales revenue and market share with the help of the airport related business. In terms of GSE (ground support equipment) business, our shuttle buses continued to maintain its leading position in the industry, and the revenue and profit of platform vehicles continued to increase. (2) Fire and rescue vehicle business: the business continued to improve the double-dimension development strategy of both product lines and geographical coverage. Albert Ziegler GmbH (a subsidiary of the Group, ") made up for its weakness in special chassis for airport fire trucks, aerial lift trucks and ladder trucks and other product lines and enhanced the product competitiveness in all aspects through measures such as merger and acquisition, shareholding increase, business cooperation and other initiatives. In domestic market, the fire and rescue vehicle business achieved steady growth. Moreover, the Group continued to optimize and innovate the integrated solution for lease of fire trucks, provided high to low-end full range of fire-fighting equipment, and launched the new model of "equipment + service + finance" and promoted nationwide. (3) Automated logistics systems business: following the fundamental turnaround in its profitability in 2018, the segment continued to maintain a good growth trend, the self-developed sorting machines and the first smart travel inspection system in China are facing a broader marketing trend. (4) Smart parking equipment business: during the Reporting Period, the self-developed and the first pilot project of "mechanical smart multi-storey public bus parking garage" in the industry was in progress steadily, significantly enhancing the intensification of the land and having large market capacity.

In the first quarter of 2019, in respect of the heavy truck	s' niche market, the sales volume of

In the first quarter of 2019, the Group's financial business achieved a revenue of RMB450 million (same period of last year: RMB515 million), representing a slight year-on-year decrease of 12.57%. CIMC Finance Company focused on the annual operating philosophy of "providing quality services, keeping bottom line, optimisation and improvement, achieving quality growth", further enhanced its financial service capability and proactively explored customers' financial needs on the basis of continuous strengthening the centralized global capital management of the Group. CIMC Finance Company also formulated special financial service solutions based on the characteristics of industrial development, strived to expand the buyer's credit business and enhanced the comprehensive competitiveness of the Group. In the first guarter of 2019, the new financial investment in total exceeded RMB2.200 billion, which effectively improved the Group's capital management efficiency and effectiveness. CIMC Financial Leasing Company adhered to the strategy of "the integration of industry and finance 2.0", established its operation models by setting up specialised subsidiaries and continued to deepen business synergy and financial synergy with the Group's business segments, so as to provide the Group's strategic customers with an integrated solution of "equipment + service + finance". At the same time, CIMC Financial Leasing Company will further improve the systems for risk management and control and asset management, optimise customer group structure and improve asset quality. In the first quarter of 2019, the investment in new business was in line with expectations, and achieved a steady start.

Unit: RMB thousand Advance to suppliers 6,861,297 Mainly due to the prepayment 3,063,238 (55.35%)of the land premium of Shanghai Baoshan project transferred to inventory during the Reporting Period. Long-term equity 5,250,728 3,569,900 47.08% Mainly due to the increase of investment in associates investments recognised during the Reporting Period. Other current liabilities 2,578,038 1,024,221 151.71% Mainly due to the issuance of super & short-term commercial papers during

the Reporting Period.

	u	u	· · · · ·	R
Investment income	68,569	131,035	(47.67%)	Mainly due to the large amount of investment income generated from disposal of subsidiaries included in the comparative figures of the same period last year.
(Loss)/profit from changes in fair value	(33,884)	114,772	(129.52%)	Mainly because the changes in fair value of derivative financial instruments is at loss during the Reporting Period, as comparing to the profit in the same period last year.
				,u

In the first quarter of 2019, the Company continued to stick to its goal of "constructing the risk control system that can actively prevent and control major risks and ensure the Group's quality growth" when further promoted the construction and implementation of its risk control system. Specifically, they include the following: (1) the Company will complete the risk assessment for the current year, and identify major important risks of the Company in 2019 through the questionnaire survey of core cadres of the Company, interviews with senior management personnel, and statistical analysis of problems found in the audit of internal control in the past three years; (2) it will promote the construction of a pragmatic and effective risk control system with CIMC features against the major and important risks identified, and formulate the risk management promotion plan for 2019, which will be reviewed and confirmed by the Board of the Company for publicizing and implementing at the annual work meeting of the Group; (3) it will complete the risk control appraisal work of member companies, pass the responsibility of risk control to each member company with the results of risk control assessment linked with performance bonuses; (4) it will continue to publicize risk control and review projects in the logistics sector, helping the management of those companies to enhance their risk control awareness and ability and to actively correct internal control defects; (5) it will start to establish the risk control Kanban management mechanism of the Company and launch a Kanban management model of risk control highlights and important risk cases, thus promoting the implementation and effective operation of the risk control system throughout the Company; and (6) it will complete the revision and optimisation of the "Administrative Measures for the Assessment of Professional Capability Grade of Risk Control and Auditing", which applies to the assessment of professional risk control and auditing personnel in 2019, enhancing the professional competence of the Group's auditing and risk control team and enhancing the cohesiveness of the core team.

In order to establish and improve the incentive-constraint mechanism, and effectively combine the interests of the shareholders, the Company and its employees, an A Share(s) Share Option Incentive Scheme was considered and approved at the extraordinary general meeting of the Company on 17 September 2010. According to the scheme, the registration for the grant of the first tranche of 54,000,000 share options (the "

") and the second tranche of reservation of 6,000,000 share options (the "

") was completed on 26 January 2011 and 17 November 2011, respectively by the Company.

On 12 May 2015, upon the consideration and approval at the eighth meeting in 2015 of the seventh session of the Board, the options of the second exercisable period for the First Tranche of Share Options met the exercise conditions and were actually exercisable starting from 2 June 2015 to 27 September 2020 with the total exercisable options amounting to 39,660,000. On 9 October 2015, upon the consideration and approval at the fourteenth meeting in 2015 of the seventh session of the Board, the options of the second exercisable period for the Second Tranche of Share Options met the exercise conditions and were actually exercisable starting from 24 October 2015 to 27 September 2020 with the total exercisable options amounting to 4,132,500. On 27 July 2018, upon the consideration and approval at the eleventh meeting in 2018 of the eighth session of the Board, after the completion of the implementation of the 2017 dividend distribution proposal of the Company on 20 July 2018, the exercise price of the First Tranche of Share Options was adjusted to RMB10.22 per option, and that of the Second Tranche of Share Options was adjusted to RMB15.75 per option.

During the Reporting Period, a total of 122,300 options were exercised under the A Share(s) Share Option Incentive Scheme, representing 0.21% of the total of share option incentive scheme (adjusted), among which, a total of 122,300 options were exercised for the First Tranche of Share Options, and a total of 0 option was exercised for the Second Tranche of Share Options. The implementation of A Share(s) Share Option Incentive Scheme has and will have no material impact on the Company's financial conditions and results of operation during the Reporting Period and in the future.

(1) On 15 January 2019, the Resolution Regarding the Amendment to the Articles of Association of China International Marine Containers (Group) Co., Ltd., the Resolution Regarding the Amendment to the Rules of Procedures for the General Meeting of China International Marine Containers (Group) Co., Ltd., the Resolution Regarding the Amendment to the Rules of Procedures of the Board of Directors of China International Marine Containers (Group) Co., Ltd. and the Resolution Regarding the Amendment to the Rules of Procedures of the Supervisory Committee of China International Marine Containers (Group) Co., Ltd. were considered and approved at the first extraordinary general meeting for 2019, the first A Shareholders' class meeting for 2019 and the first H Shareholders' class meeting for 2019 of the Company. For relevant information, please refer to the announcements published by the Company on China Securities Journal, Shanghai Securities News, Securities Times, Cninfo website (www.cninfo.com.cn) and the Company's website (www.cimc.com) (Announcement No.: [CIMC]2019-003) as well as the announcement published on the website of the Hong Kong Stock Exchange (www.hkexnews.hk) on 15 January 2019.

- On 19 December 2018, the Resolution on Participating in the Right Issue of TSC Group Holdings Limited was considered and approved at the 25th meeting in 2018 of the eighth session of the Board of the Company, pursuant to which it was agreed China International Marine Containers (Hong Kong) Limited, a wholly-owned subsidiary of the Company, based on its shareholding of 92,800,000 shares held in TSC Group Holdings Limited (which was renamed as CMIC Ocean En-Tech Holding Co., Ltd. on 13 February 2019, " | ____ "), will participate in the rights issue at a ratio of 1:1. The subscription price is at HK\$0.45, and the subscription amount is HK\$41.76 million. The independent directors of the eighth session of the Board of the Company issued their independent opinions with this regard. On 24 January 2019, the Group paid a total of HK\$41,760,000 as consideration and subscribed for 92,800,000 shares of CMIC Ocean En-Tech Holding. For relevant information, please refer to the announcements published by the Company on China Securities Journal, Shanghai Securities News, Securities Times, Cninfo website (www.cninfo.com. cn) and the Company's website (www.cimc.com) (Announcement No.: [CIMC]2018-117 and [CIMC]2019-004) as well as the announcements published on the website of the Hong Kong Stock Exchange (www.hkexnews.hk) on 19 December 2018 and 24 January 2019.
- In December 2018, CIMC Enric Investment Holdings (Shenzhen) Ltd. (a subsidiary of the Company, " ... ") received certain litigation documents including a notice of response to action, served by the Jiangsu Province High People's Court in relation to the claims made by SOEG PTE LTD against Enric Shenzhen, requiring it (1) to pay the remaining balance of the equity transfer of RMB153,456,000; (2) to bear the attorney fee loss of RMB50,000; and (3) to bear the costs of this litigation. The case has been accepted by the Jiangsu Province High People's Court. Enric Shenzhen has filed an objection to the jurisdiction to the said court. The time for first instance has not yet been determined. At the end of the Reporting Period, no provision has been made by the Group for the aforesaid litigation. The aforesaid litigation has no material adverse impact on the Group's daily production and operation, financial status or solvency. For relevant information, please refer to the announcements published by the Company on China Securities Journal, Shanghai Securities News, Securities Times, Cninfo website (www.cninfo.com.cn) and the Company's website (www.cimc.com) as well as the announcement published on the website of the Hong Kong Stock Exchange (www. hkexnews.hk) on 31 January 2019.

- Shenzhen Southern CIMC Containers Manufacture Co., Ltd. (a wholly-owned subsidiary of the Company, ", ",") has entered into the Shenzhen Land Use Right Granting Contract (Shen Di He Zi (2006) No. 0193) and the first, second and third supplemental agreements (the "______") in respect of land parcel T102-0152 located at Qianhai Shenzhen-Hongkong Cooperation Zone. On 9 October 2017, Southern CIMC entered into the Land Preparation Framework Agreement with the Urban Planning, Land & Resources Commission of Shenzhen Municipality ("_____,") and Authority of Qianhai Shenzhen-Hongkong Modern Service located at Oianhai, Shenzhen. Pursuant to the Land Preparation Framework Agreement, Shenzhen UPLRCS and the Qianhai Authority agreed to arrange a land parcel with a site area of approximately 57,000 sq.m. as the site for the preliminary project of Southern CIMC, of which approximately 36,000 sq.m. of the land is used as the site for phase I of the preliminary project. On 19 February 2019, to further supplement the relevant provisions in the Land Preparation Framework Agreement, Southern CIMC and the Qianhai Authority entered into the fourth supplemental agreement to the Shenzhen Land Use Right Granting Contract (Shen Di He Zi (2006) No. 0193), and, at the same time, discharged the Original Contracts on land parcel T102-0152 and ceased to perform the rights and obligations as stipulated therein. On 27 February 2019, the Qianhai Authority entered into the Shenzhen Land Use Right Granting Contract (Shen Qian Hai Di He Zi (2018) No. 0010) and the Shenzhen Land Use Right Granting Contract (Shen Qian Hai Di He Zi (2019) No. 0001) with Qianhai CIMC City and Qianhai CIMC Cloud, the wholly-owned subsidiaries of the Company, in respect of land parcels T102-0289 and T102-0290 of the phase I land. For relevant information, please refer to the announcements published by the Company on China Securities Journal, Shanghai Securities News, Securities Times, Cninfo website (www.cninfo.com.cn) and the Company's website (www.cimc.com) (Announcement No.: [CIMC]2019-007) as well as the announcement published on the website of the Hong Kong Stock Exchange (www. hkexnews.hk) on 28 February 2019.

Kong Stock Exchange for publication on the website of the Hong Kong Stock Exchange. On 3 April 2019, CIMC Vehicles determined that the basis of the assured entitlement of qualifying H shareholders to the reserved shares in the preferential offering is one reserved share for every integral multiple of 103 H shares held by qualifying H shareholders at 4:30 p.m. on Tuesday, 9 April 2019. For relevant information, please refer to the announcements published by the Company on China Securities Journal, Shanghai Securities News, Securities Times, Cninfo website (www.cninfo.com.cn) and the Company's website (www.cimc.com) (Announcement No.: [CIMC]2019-009, [CIMC]2019-012 and [CIMC]2019-029) as well as the announcements published on the website of the Hong Kong Stock Exchange (www.hkexnews.hk) on 14 March 2019, 24 March 2019, 31 March 2019 and 3 April 2019.

- (7) On 27 March 2019, as considered and approved at the 3rd meeting in 2019 of the eighth session of Board of the Company, the Company proposed to register and issue medium-term notes in an amount of no more than RMB8 billion and perpetual medium-term notes in an amount of no more than RMB2 billion. The proposal has yet to be approved by the general meeting of the Company. For relevant information, please refer to the announcements published by the Company on China Securities Journal, Shanghai Securities News, Securities Times, Cninfo website (www.cninfo.com.cn) and the Company's website (www.cimc.com) (Announcement No.: [CIMC]2019-022) as well as the announcement published on the website of the Hong Kong Stock Exchange (www.hkexnews.hk) on 27 March 2019.

- On 12 April 2019, the Resolution on the Transfer of Equity Interest in Tianjin Port CIMC Zhenhua Logistics Co., Ltd. was considered and approved at the 5th meeting in 2019 of the eighth session of Board of the Company. Mr. Wang Yuhang (vice chairman) and Mr. Liu Chong (a director) abstained from voting for the above resolution as related directors due to their respective positions in China COSCO Shipping Corporation Limited and its associated companies. The remaining six non-related directors voted on the resolution. The independent directors of the Company conducted a prior review to the transactions and issued their independent opinions. On 12 April 2019, Zhenhua Logistics Group Co., Ltd. (a non-wholly owned subsidiary of the Company, " and SPEEDIC ENTERPRISE CORP (a wholly-owned subsidiary of the Company, " ") entered into equity transfer agreements with COSCO SHIPPING Lines Co., Ltd. ("__ _ H __ ") respectively, pursuant to which, Zhenhua Logistics Group and SPEEDIC transferred their 24% and 36% equity interest in Tianjin Port CIMC Zhenhua Logistics Co., Ltd. (" of RMB32,038,434.54 and RMB48,057,651.81 respectively. Upon completion of the transactions, Zhenhua Logistics Group, COSCO SHIPPING Lines and Tianjin Port International Logistics Development Co., Ltd. will hold 6%, 60% and 34% equity interest in Tianjin Port CIMC Zhenhua Logistics respectively, and SPEEDIC will no longer hold shares in Tianjin Port CIMC Zhenhua Logistics. Tianjin Port CIMC Zhenhua Logistics will no longer be included in the consolidated statements of the Group. For relevant information, please refer to the announcements published by the Company on China Securities Journal, Shanghai Securities News, Securities Times, Cninfo website (www.cninfo.com.cn) and the Company's website (www.cimc.com) (Announcement No.: [CIMC]2019-031 and [CIMC]2019-033) as well as the announcement published on the website of the Hong Kong Stock Exchange (www.hkexnews.hk) on 12 April 2019.
- (10) On 15 April 2019, the Company completed the issuance of the first tranche of the medium term note for 2019 (the " ") according to the Notice of Acceptance of Registration (Zhong Shi Xie Zhu No. [2018]MTN526) from the National Association of Financial Market Institutional Investors. The Tranche I Medium Term Note was issued at par with a size of RMB2.0 billion and a coupon rate of 4.05%. The lead underwriter of the issuance of the Tranche I Medium Term Note shall be Postal Savings Bank of China Co., Ltd., and the joint lead underwriter of the issuance of the Tranche I Medium Term Note shall be Ping An Bank Co., Ltd. For relevant information, please refer to the announcements published by the Company on China Securities Journal, Shanghai Securities News, Securities Times, Cninfo website (www.cninfo.com.cn) and the Company's website (www.cimc.com) (Announcement No.: [CIMC]2019-035) as well as the announcement published on the website of the Hong Kong Stock Exchange (www.hkexnews.hk) on 15 April 2019.

		u
<u>u</u>	u	u ,
Consideration and approval of the Resolution Regarding the Amendment to the Articles of Association of China International Marine Containers (Group) Co., Ltd., the Resolution Regarding the Amendment to the Rules of Procedures for the General Meeting of China International Marine Containers (Group) Co., Ltd., the Resolution Regarding the Amendment to the Rules of Procedures of the Board of Directors of China International Marine Containers (Group) Co., Ltd. and the Resolution Regarding the Amendment to the Rules of Procedures of the Supervisory Committee of China International Marine	15 January 2019	www.cninfo.com.cn www.hkexnews.hk www.cimc.com
Containers (Group) Co., Ltd.		
Participating in the Rights Issue of TSC Group Holdings Limited	19 December 2018 24 January 2019	
Completed the issuance of the first tranche of super & short-term commercial papers for 2019	30 January 2019	
Enric Shenzhen's receipt of certain litigation documents including a notice of response to action	31 January 2019	
Entered into the Qianhai Land Use Right Granting Contract by the wholly-owned subsidiaries of the Company	28 February 2019	
Proposed spin-off and overseas listing of a subsidiary of the Company (CIMC Vehicles)	14 March 2019 24 March 2019 31 March 2019 3 April 2019	
Proposed to register and issue medium-term notes in an amount of no more than RMB8 billion and perpetual medium-term notes in an amount of no more than RMB2 billion	-	
Consideration and approval of the Resolution Regarding the Adoption of New Accounting Standards for Business Enterprises	27 March 2019	
Transfer agreements of equity interest in a subsidiary of the Company and the relevant connected transactions	12 April 2019	
Completed the issuance of the first tranche of the medium term note for 2019	15 April 2019	

Progress in the implementation of share repurchase

□ Applicable

V Not applicable

Progress in the implementation of share repurchase reduction via centralized bidding

□ Applicable

V Not applicable

□ Applicable

Not applicable

There were no overdue and outstanding undertakings made by the undertaking parties including the de facto controller of the Company, shareholders, connected parties, bidders and the Company during the Reporting Period.



Warnings and explanations of any forecasted losses or significant changes to accumulated net profit made during the period from the beginning of the year to the end of next reporting period compared to the same period of last year

 \square Applicable $\sqrt{\text{Not applicable}}$

, <u>u</u>......

				 . , , , ,	A	•	11	\- ¹		 			
, u	\!	λ	<u>.</u>	, R			D!	n	R	R	k	k	,
H shares	6198	Qingdao Port Sinotrans	128,589	186,613	8,294	-	-	-	-	191,011	Fair value measurement Fair value	Financial assets held for trading Financial assets	Self-owned funds Self-owned
H shares Other securit investment held at the end of the Reporting Period	ts	Shipping H	20,742	7,063	14,278	_	-	6,917	(14,254)		measurement	held for trading	funds -
Total		!	149,331	193,676	22,572	-	-	6,917	(14,254)	191,011	-	-	-
the conside		ement in relation to proval of securities d	_										
Disclosure da	ate of announceration and ap	rement in relation to proval of securities sholders' general	-										

Unit: RMB thousand

												R	
Kar Sankara Larra	k	R Ak	· · · · · · · · · · · · · · · · · · ·		k ·	k .	R	R P	,		7		» » R
.)	, <u>, ,</u>				2010/4/24		1057.155	!	!	()	(10(070	15.716	20.270
HSBC, Standard Chartered and other banks		No	Foreign exchange forward contract	-	2018/4/24	2020/1/23	4,056,157	-	-	-	6,136,372	15.71%	29,370
HSBC, Standard Chartered and other banks		No	Foreign exchange option contract	-	2018/5/24	2019/12/24	3,868,222	-	-	-	3,684,190	9.43%	10,795
Standard Chartered, Deutsche Banl and other banl		No	Interest rate swap contract	-	2014/5/1	2021/6/28	11,792,942	-	-	-	11,559,211	29.60%	(95,045)
Standard Chartered	Nil	No	Currency swap contract	-	2018/8/14	2019/12/6	69,870	-	-	-	68,553	0.18%	(1,576)
Total				-	-	_	19,787,191	-	-	=	21,448,326	54.92%	(56,456)

Source of funds for derivatives investments

Self-owned funds

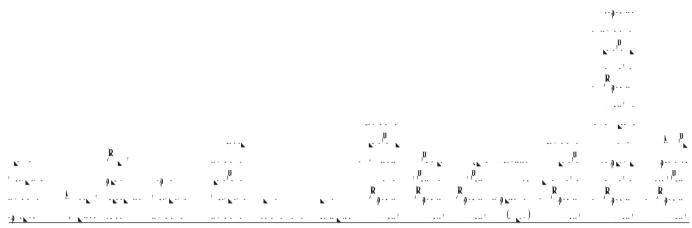
Litigation case (if applicable)

Not applicable

Disclosure date of announcement in relation to the consideration Nil

and approval of derivative investments by the Board (if any)

Disclosure date of announcement in relation to the consideration Nil and approval of derivative investments by the shareholders' general meeting (if any)



Risk analysis and positions in derivatives during the Reporting Period and explanations of risk control measures (including but not limited to market risk, liquidity risk, credit risk, operation risk and law risk etc.)

As of 31 March 2019, the derivative financial instruments held by the Group were mainly foreign exchange forwards, interest rate swap, foreign exchange options and currency swap contracts. The risks of interest rate swap contracts were closely related to the fluctuations of interest rate. The risks carried by foreign exchange forwards were connected with the market risks relating to exchange rates and the Group's cash flow certainty of foreign currency revenues in the future. The Group's control on the derivative financial instruments was mainly reflected in: making prudent selection and determination on the type and quantity of newly-added derivative financial instruments; as to derivatives transactions, the Group developed rigorous internal approval systems and operational processes, and clarified the approval and authorisation procedures for all levels involved, so as to control the associated risks.

Changes in market prices or product fair values of derivatives invested during the Reporting Period, where specific methods and relevant assumptions and parameters used shall be disclosed in the analysis of fair values of derivatives Explanations of any significant changes in the Company's accounting policies and specific accounting principles on derivatives between the Reporting Period and the last

No

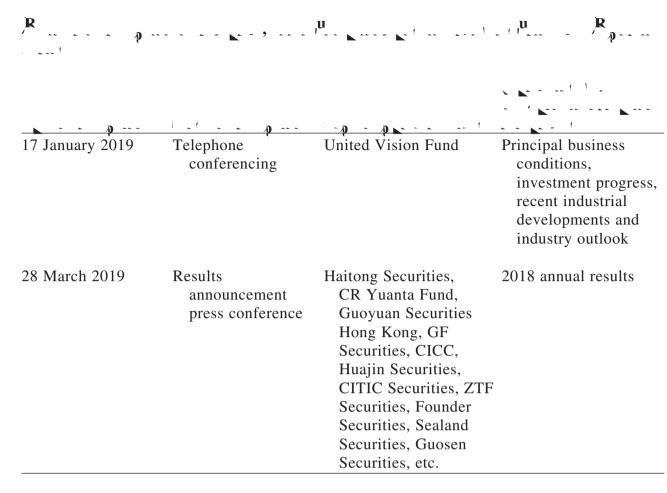
From January to March 2019, the Group's profit or loss arising from changes in fair values of the derivative financial instruments was RMB(56,456,000).

Fair values of the derivative financial instruments of the Group were determined based on market prices of external financial institutions.

Specific opinions of independent directors on the derivatives investments and risk controls of the Company

reporting period

The Company invested in exchange rate and interest rate derivatives for the purpose of the day-to-day international business operations of the Company in order to smooth or lower the uncertainty impact on the operations of the Company due to the change in exchange rates and interest rates while adhering to the fundamental principle of value-preserving and prohibiting speculative transaction. The Company has attached great importance and continuously enhanced the management of exchange rate and interest rate derivative transactions as well as developed and continuously improved relevant management systems. The related approval process is compliant with the requirements of the laws and regulations and without prejudice to the interests of the Company and the shareholders, in particular, the minority shareholders.



 \Box Applicable $\sqrt{\text{Not applicable}}$

Ţ

The Company did not make any non-compliant external guarantees during the Reporting Period.

 \square Applicable $\sqrt{\text{Not applicable}}$

There was no utilization of the funds of the listed company for non-operating purposes by the controlling shareholder and its related parties during the Reporting Period.

Prepared by: China International Marine Containers (Group) Co., Ltd.

A	- / - / - / - / - / - / - / - / - / - /	Opening balance 31 December 2018
, u , k , , & &		
Cash at bank and on hand	, , 1 1 3	9,729,152
Financial assets held for trading	1., 1,,	193,676
Derivative financial assets	y⁴	49,055
Notes and accounts receivables	- 3 y 1 9 -	19,319,466
Advances to suppliers	, · · · · · · · · · · · · · · · · · · ·	6,861,297
Other receivables	2y - 3.4.	11,276,144
Inventories	, , ,	27,335,324
Contract assets	19-119-1	1,514,348
Assets held for sale	1.13 =	197,874
Current portion of non-current assets	, , , ,	4,387,886
Other current assets		1,038,737
u Landa Santa San		81,902,959
	<u> </u>	
I ^U		
Other debt investments	9 _v	30,581
Long-term receivables) - 9, 4 y	13,874,369
Long-term equity investments	4 9=4 9 ₁ = y	3,569,900
Other equity investments	ノラ-フラン・	984,155
Other non-current financial assets	- • 9-> -	332,081
Investment properties	~ 3 4 y 3 ~ =	1,966,277
Fixed assets	3 - 4 9 14	23,188,737
Construction in progress	- 1, y 3, 1	24,164,814
Right-of-use assets	- = , A,	_
Intangible assets	, , -, , , ,	4,660,847
Development costs	ر 4_و ، 4	99,062
Goodwill	~ 3 ⁴ y 2 ~ =	1,954,985
Long-term prepaid expenses	ررو ۱	322,175
Deferred tax assets	~ 3 - 1 9- y.	1,441,267
Other non-current assets	<u> </u>	391,754
	<u>i</u>	
- u	1 1 21 = 2 = =	76,981,004
	/ - 2/ - 9 · ·	158,883,963



		Opening balance 31 December 2018
u		
Short-term borrowings	- 3 ~ - > y	19,898,221
Derivative financial liabilities	, , , ,	342,726
Notes and accounts payables	~ > > y - 9 4 y	15,100,613
Advances from customers	• , , ,	132,001
Contract liabilities	, 9 - 4 9 4	7,252,088
Employee benefits payable	- 9₁ y⁴ 9y -	3,096,818
Taxes payable	, 1 1 , 1 9= ~	2,194,085
Other payables	, , , , , , , , ,	9,336,513
Provisions	٠,٠ ٠,٠	1,083,274
Current portion of non-current liabilities	> > ₇ y − 3	14,075,601
Other current liabilities	<u> </u>	1,024,221
u	.4.9. 9	73,536,161
I ^u &		
Long-term borrowings	- 9 1 - 9 _{1 1} -	25,769,773
Debentures payable	-> > 3 ⁴ y	2,019,275
Lease liabilities	J- 4,4	_
Long-term payables	, , , _{, , ,}	236,591
Deferred income	- 11	971,593
Deferred tax liabilities	ν 2η → 3 · · ·	1,836,128
Other non-current liabilities		2,111,454
· · · · · · · · · · · · · · · · · · ·	<u>-, , , , , , , , , , , , , , , , , , , </u>	32,944,814
	y 9y 9 _{\ y} 4	106,480,975

 $(u_{\mathbf{u}}, u_{\mathbf{u}}, v_{\mathbf{u}})$

	···· '	Opening balance
		31 December
	- , •	2018
, u %		
Share capital		2,984,989
Other equity instruments	- > T 4 3 / /	4,007,545
Including: Perpetual bonds	۸ رو _۲ ۸ و ر	4,007,545
Capital reserve	4 رو ₁ 4 و ر	4,128,400
Other comprehensive income	- رو ر- ډ ⁴	838,711
Surplus reserve	y`	3,282,585
Undistributed profits	3 y 2 4	22,082,769
•		
u		
	· , 4, 3, y	37,324,999
, , , , , , , , , , , , , , , , , , ,		
		15,077,989
· · · · · · · · · · · · · · · · · · ·	برو برد	52,402,988
· · · · · · · · · · · · · · · · · · ·) ~ - 3) - 9 · ·	158,883,963
Legal representative's The person in charge of	The head o	f the accounting
authorised person: accounting affairs:	-	partment:
H.	1	. H



Prepared by: China International Marine Containers (Group) Co., Ltd.

A		Opening balance 31 December 2018
Cash at bank and on hand Derivative financial assets Other receivables Other current assets	2 y - 2-4 x 2 · 2 y - 2/4 - 4 x	1,745,889 4,734 25,239,000 441
u Lu		26,990,064
Other equity investments Long-term equity investments Fixed assets Construction in progress Intangible assets Long-term prepaid expenses Deferred tax assets	11 2 1 2 1 2 1 2 1 2 1 2 1 2 1 2 1 2 1	689,273 11,471,599 137,939 93,894 13,949 18,867 90,569
· · · · · · · · · · · · · · · · · · ·		12,516,090
	* 9,,, 9	39,506,154



Prepared by: China International Marine Containers (Group) Co., Ltd.

	u u	Previous amount
	1 0	January to
		March 2018
' Σ 11		10.252.620
R u	ン・ク・・サント	19,253,639
Less: Cost of sales	1-9=49 p	16,712,320
Taxes and surcharges	J - 1) -	100,820
Selling and distribution expenses	, y ³ y ⁴ •	612,531
General and administrative expenses	- , , , , , ¹	769,056
Research and development expenses	- 191	143,384
Financial expenses -net	9-4 4	473,345
Including: Interest expenses	- 1 9-1 ·	283,784
Interest income	(_1 - , -)	(113,183)
Asset impairment losses	~ , ,- ~	(3,990)
Credit impairment losses	ر فر 🕹 🗸	5,769
Add: Other income	4,94	41,008
Investment income	- y # - •	131,035
Including: Share of investment income in	1	
associates and joint ventures	v 9v~ v	8,381
Fair value gains	$(\frac{1}{2},\frac{1}{1})$	114,772
Gain on disposal of assets		21,515
A A	~ , y # 1 1 1	748,734
Add: Non-operating revenue	1 1 1 1 1 1 1 1 1 1 1 1 1 1 1 1 1 1 1	28,263
Less: Non-operating expense		9,511
\ 0	~ y~ 'y y ⁴	767,486
Less: Income tax expenses		183,667
	4,,, 9 -1	583,819
u u		
Net profit from continued operations	4// 9 -1	583,819
Net profit from discontinued operations		
Net profit attributable to shareholders and		
other equity holders of the parent company	4 -	446,287
Minority interests	, - , -	137,532
1,1111011119 1111010010		

		Previous amount January to March 2018
Other comprehensive income, net of tax, attributable to shareholders and other equity holders of the	(,,.)	(389,678)
parent company (I) Items that may not be reclassified to profit or	-4 9 14	(304,367)
loss Changes in fair value of other equity investments	Y - Y	_
(II) Items that may be reclassified to profit or loss Changes in fair value of other debt investments		(304,367)
Gain of cash flow hedges Currency translation differences	(, , _) (, , , _)	(1,156) (303,442)
Other comprehensive income, net of tax, attributable to minority interests	(· , ·)	(85,311)
Attributable to shareholders and other equity holders	4 311	194,141
of the parent company Attributable to minority interests		141,920 52,221
(I)Basic earnings per share (RMB) (II)Diluted earnings per share (RMB)	,,,,	0.1409 0.1405
Legal representative's authorised person: The person in charge of accounting affairs:		f the accounting partment:

Prepared by: China International Marine Containers (Group) Co., Ltd.

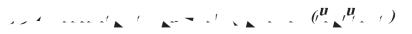
Unit: RMB thousand

	u u	Previous amount January to March 2018
,R , u	4 . 9 .	74,929
Less: Cost of sales	- 3	_
Taxes and surcharges	- 3 ,	615
General and administrative expenses	2.2 % y*	44,923
Research and development expenses	1	_
Financial expenses-net	- 1 - 9 ⁴ y	349,026
Including: Interest expenses	- v 9 / -	108,058
Interest income	(_, ', _,)	(48,169)
Add: Other income	- >_∀ _▼ •	4,140
Investment income		4,741
Fair value gains	, , ,,	397
Gain on disposal of assets		9,112
p	(,,,,,)	
Add: Non-operating income	k	917
Less: Non-operating expenses		
· · · \ \	(,,,,,)	(300,328)
Less: Income tax expense		171
- P u u	(,.,_1)	(300,499)
Net profit from continued operations	(,,,_4)	(300,499)
Net profit from discontinued operations		
Items that may not be reclassified to profit or loss	Y , 4 ,	
Changes in fair value of other equity investments	7 7 4	_
The second of th		
0	(, , , _,)	(300,499)
•		

Legal representative's authorised person:

The person in charge of accounting affairs:

The head of the accounting department:



Prepared by: China International Marine Containers (Group) Co., Ltd.

		Previous amount January to March 2018
Cash received from sales of goods or rendering		
of services	= 9 ₁ ,	20,384,527
Refund of taxes and surcharges	- 3/2 · 3 · 7 ·	904,692
Cash received relating to other operating activities	— — » y ·	50,965
	<u>~ , , , , , , , , , , , , , , , , , , ,</u>	21,340,184
Cash paid for goods and services	~ 13 ¹ - 3 ~	19,481,774
Cash paid to and on behalf of employees	, 3,,, 2	1,733,851
Payments of taxes and surcharges	- 2 4 · 21 · 1	642,056
Cash paid relating to other operating activities	<u> </u>	557,411
, u - , L - , u - , - , - , - , - , - , - , - , -	<u> </u>	22,415,092
L 1 p - L	(,_)	(1,074,908)
*		
 Cash received from disposal of investments	~ 9, 4	500,000
Cash received from returns on investments	, , , ,	887
Net cash received from disposal of fixed assets,	· / · / !	
intangible assets and other long-term assets	- y 9, y -	66,289
Net cash received from disposal of subsidiaries	1 ^ 1	126,743
Cash received relating to other investing activities		160,000
''' L. L		853,919
Cash paid to acquire fixed assets, intangible assets		
and other long-term assets		1,037,666
Cash paid to acquire investments	7°	600,000
Net cash paid to acquire subsidiaries		
, u, - , k - , u - ,		1,637,666
	(,- , ,-,)	(783,747)
•	· · ·	


		Previous amount January to March 2018
Cash received from capital contributions Including: Cash received from capital contributions by minority shareholders of	3	28,562
subsidiaries	~ - 3	28,562
Cash received from borrowings	- 2y - 21 y 4	15,350,172
Cash received relating to other financing activities		1,401
(I ^u ,	- 2 2 y	15,380,135
Cash repayments of borrowings Cash payments for distribution of dividends or	· • • • •	9,014,029
profits and interest expenses Including: Cash payments for dividends or profit	- 12.9	589,100
to minority shareholders of subsidiaries		207,429
Cash payments relating to other financing activities		
\(\bullet \bu	<u> </u>	9,603,129
		5,777,006
L' L' Q'		(331,776)
Add: Cash and cash equivalents at the beginning of	(4,-,)	3,586,575
the period		5,442,857
	<i>y</i> 91 91	9,029,432
Legal representative's The person in charge of authorised person: accounting affairs:		of the accounting partment:



Prepared by: China International Marine Containers (Group) Co., Ltd.

			Previous amount January to March 2018
_	8		
	Cash received from sales of goods and		1.00.022
	rendering of services Cash received relating to other operating activities	~ y~ >-y	160,622 3,304,016
	Cash received relating to other operating activities	ررود رواد	3,304,010
	'"	3 y 2 v 2	3,464,638
	Cash paid to and on behalf of employees	•	26,698
	Payments of taxes and surcharges	3	7,876
	Cash paid relating to other operating activities		3,282,436
	, u	-2 , 2 , 1	3,317,010
	.		147,628
	&		
	Cash received from disposal of investments		706,933
	Cash received from returns on investments	_	329
	Net cash received from disposal of fixed assets		3,495
	Net cash received from disposal of subsidiaries		40,000
	''' - '		750,757
	Cash paid to acquire fixed assets and other		
	long-term assets	, 4	4,988
	Cash paid to acquire investments		500,000
	Net cash paid to acquire subsidiaries	- •	_
	Cash paid relating to other investing activities		1,800,000
	(" - L L L L L L L L L L L L L L L L L L	3, 4	2,304,988
	<u></u>	(1, 9 _y ~	(1,554,231)

		Previous amount January to March 2018
Cash received from borrowings		2,375,000
(" K - K		2,375,000
Cash repayments of borrowings	~ ?· · · ?	196,000othernflo



 \Box Applicable $\sqrt{\text{Not applicable}}$

In December 2018, the Ministry of Finance issued the amended "Accounting Standards for Business Enterprise 21 – Leases" (the " , , and required the enterprises listed both domestically and overseas or enterprises listed overseas and adopting the International Financial Reporting Standards or the Accounting Standards for Business Enterprises in preparing their financial statements to implement such standards starting from 1 January 2019.

The Group has adopted the New Lease Standards since 1 January 2019. According to the relevant provisions of the New Lease Standards, the Group adjusted the data at the beginning of 2019 against the cumulative impacts for the first implementation of the standards, and no adjustments made to the comparative information of the previous years. As at 1 January 2019: as the results of adoption of the New Lease Standards by the Group, the right-of-use assets increased by RMB634,625,000, and the lease liabilities increased by RMB304,701,000.

Whether the first quarterly report has been audited

The first quarterly financial report of the Company for 2019 has not been audited.